# LA220 | 230 Series

**ANPLighting** Pedestrian & Site Lighting Collection





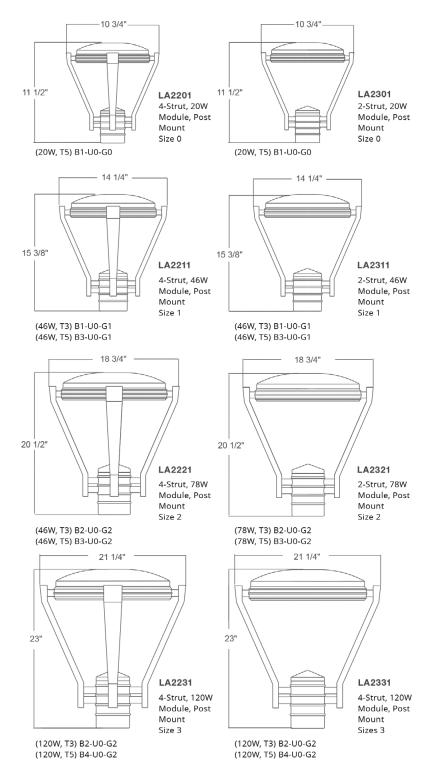
With its stunning profile for pedestrian and site lighting, the 220/230 collection offers three size options plus a bollard to create a seamless transition from parking lots to walkways. Compatible with post tops, post arms, and wall mounts. Available in 2-strut or 4-strut configurations.

Adding to the bold styling, energy-efficient, high-performance lighting is achieved with either a TIR performance LED or an economy COB LED, depending on luminaire size. All heads are full-cutoff, dark sky friendly. 590nm turtle-friendly True Amber LED available with TIR optics. Dimming protocol is 0-10V. Available dusk-till-dawn photocell or an ANSI C136.41 photocontrol receptacle to support any 3rd party control system.

The 220/230 collection is manufactured from durable, high-quality cast and spun aluminum.

## **Build a Product**

LUMINAIRES						
LA22	4-strut					
LA23	2-strut					
SIZE						
0	11-1/2" H x 10-3/4" W					
1	15-3/8" H x 14-1/4" W					
2	20-1/2" H x 18-3/4" W					
3	23" H x 21-1/4" W					
ORIENTATION						
1	Post					
WATTAGE						
AM10W	10W ANP Module COB (Size 0 only)					
AM20W	20W ANP Module COB (Size 0 only)					
AM30W	30W ANP Module COB (Size 0 only)					
CPS30W18	30W TIR Performance Platform (Size 1, 2, 3 only)					
CPS39W18	39W TIR Performance Platform (CA Title 24) (Size 1, 2, 3 only)					
CPS46W18	46W TIR Performance Platform (Size 1, 2, 3 only)					
CPM78W30	78W TIR Performance Platform (Size 2, 3 only)					
CPM90W36	90W TIR Performance Platform (Size 2, 3 only)					
CPL120W48	120W TIR Performance Platform (Size 3 only)					
OPTICS						
T2	Type II (Size 1, 2, 3 only)					
T3	Type III (Size 1, 2, 3 only)					
T4	Type IV (Size 1, 2, 3 only)					
T5	Type V					
CCT COLOR TI	EMPERATURE					
27K	2700K					
30K	3000K					
35K	3500K					
40K	4000K					
AMB	590nm True Amber Turtle-Friendly (Size 1, 2, 3 only)					
ACCESSORIES						
PC	Dusk-Till-Dawn Button Photocell					
TLPC	(ANSI C136.41 Twist Lock Photocell, includes receptacle and 120-277V photo cell)					
TL5	(ANSI C136.41 5-Pin Twist Lock Receptacle only)					
TL7	(ANSI C136.41 7-Pin Twist Lock Receptacle only)					
FINISH						
Visit applighti	Visit anplighting.com/resources/color-finishes					



# **Product Number Example**

LUMINAIRE	SIZE	ORIENTA- TION	WATTAGE	OPTICS	COLOR	ACCESSORY	FINISH
LA22	2	1	CPS46W18	T5	40K	PC	41











**LA2231** PA2211-2



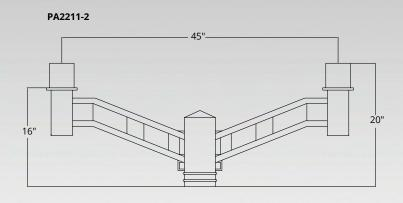
**LA2231** PA2221-2

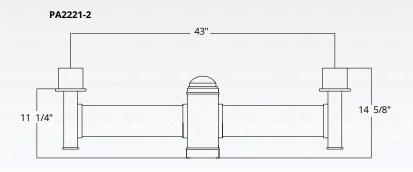


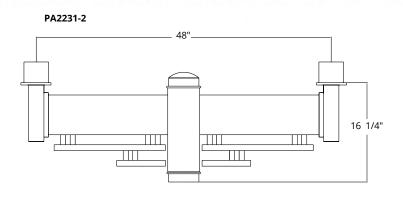
**LA2231** PA2231-2

# 220 | 230 Series Mounts

Post Arms | Available in 3 styles PA2211-2-LA2231 | PA2221-2-LA2231 | PA2231-2-LA2231















## **220 | 230 Series** | Mounts



**LA2311** WM2211



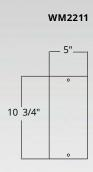
**LA2211** WM2221

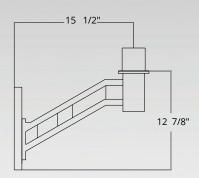


**LA2311** WM2231

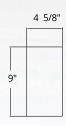
# 220 | 230 Series Mounts

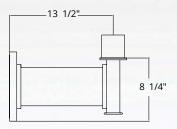
Wall Mount | Available in 3 styles WM2211-LA2231 | WM2221-LA2211 | WM2231-LA2311






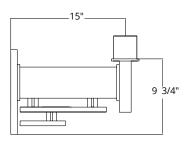
WM2221





WM2231















**BL220** 

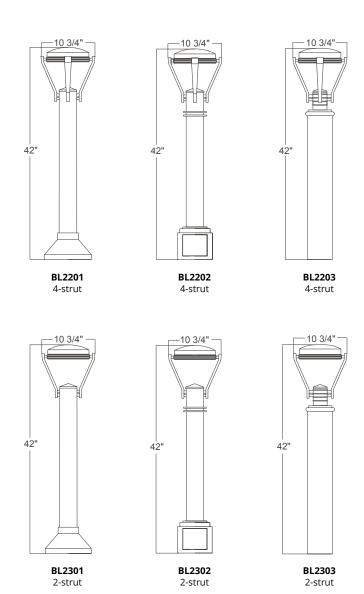
**BL230** 

These bollards have a TIR performance optic and come in 10W, 18W, 32W. 2700K, 3000K, 3500K, 4000K, and a 590nm turtle-friendly True Amber LED.

Dimming protocol is 0-10V, TRIAC & ELV (1%)

#### **Build a Product**

BOLLARDS						
BL2201	4-strut					
BL2202	4-strut					
BL2203	4-strut					
BL2301	2-strut					
BL2302	2-strut					
BL2303	2-strut					
WATTAGE						
A010LD2	10W LED Array					
A018LD4	18W LED Array					
A032LD8	32W LED Array					
OPTICS						
T1	Type I					
T2	Type II					
T3	Type III					
T5	Type V					
CCT COLOR TEMPERATURE						
27K	2700K					
30K	3000K					
35K	3500K					
40K	4000K					
AMB	590nm True Amber Turtle-Friendly					
FINISH						
Visit anplighting.com/resources/color-finishes						



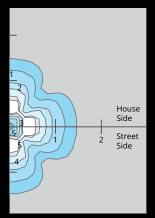
# **Product Number Example**

BOLLARD	WATTAGE	OPTICS	COLOR	ACCESSORY	FINISH
BL2201	A032LD8	T5	40K		41





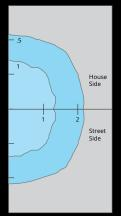




Distance In Units Of Mounting Height
Values Based on 10 Foot Mounting Height

#### LA2201-AM20W-40K

Fixture lumens – 1,424 Mounting height – 10.0 ft. B1-U0-G0



Distance In Units Of Mounting Height
Values Based on 16 Foot Mounting Height

#### LA2211-CPS46W18-T5-35K


Fixture lumens – 5,403 Mounting height – 16.0 ft. B3-U0-G1



Distance In Units Of Mounting Height Values Based on 25 Foot Mounting Height

# **LA2231-CPL120W48-T3-40K** Fixture lumens – 13,426

Mounting height – 25.0 ft. B2-U0-G2



Distance In Units Of Mounting Height
Values Based on 3.5 Foot Mounting Height

#### BL2201-A032LD8-T5-40K

Fixture lumens – 3,166 Mounting height – 3.5 ft. B2-U0-G1

#### MLO and BUG Rating Guide

The Model Lighting Ordinance (MLO) is a guide for environmentally responsible outdoor lighting in North America and is the result of extensive efforts by the International Dark Sky Association (IDA) and the Illuminating Engineering Society of North America (IESNA).

Download this **BUG Rating Quick Reference Guide** from our Resource Library.

Since 1985, ANP Lighting has been inspiring and empowering innovative lighting solutions.

Today, ANP Lighting is a leading manufacturer of energy efficient architectural lighting solutions for corporate/office, municipal, education, sports and entertainment, hospitality, and retail applications. We expertly configure and manufacture interior, exterior, site, pedestrian, and roadway lighting that aligns with aesthetic vision and beautifully illuminates design details.

Our extensive line of lighting products and collections is complemented by a wide array of mounting, size, and color options – one of the largest selections in the industry. Our in-house lighting experts can help architects, designers, and specifiers develop lighting solutions with the high quality, craftsmanship, and value only products made in the U.S.A. can deliver.





Marine grade finishes are available. Colors shown may differ slightly from painted color.







