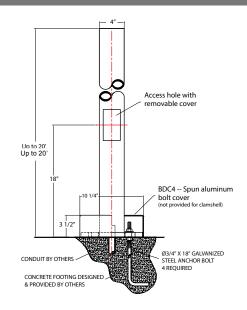
Specifications CCS0702

							Quantity:		
	10-2 - A A A A A				er:		Quantity		
		$\left \right $		Specificatio			Finish:	Illumin Engineering	ating
		25 3/8"		All parts are durable 3 All hardware provided steel or zinc plated ste Available with aluminu or smooth; direct buria	shall be stainle el. m bolt down fli I fluted or smo	ess uted oth;	A polyester powder co electro-statically appli for exceptional durabil Products undergo an i cleansing and pretrea maximum paint adhes	ed and bake ity and color ntensive five ment proces	d at 430° retention. e-step
				or round steel poles. F consult factory. Fits pole diameters: 4"		ies	Marine grade finish pr humidity and UV prote withstands up to 3000 salt spray, comes with and is available in eith surface.	hours of co	ntinuous
							Modifications: Consult factory for cus clam shell.	stom or mod	fied cast
CCS0	702	Weight:	43 lbs		S0702 -	Г	4S16.188 - GFI		
				Casi C	ani Sheli	Po	le Acces	SOLA FIL	nish
Catalog N		CS0702 —	1 –	2	_	3			
1		POLES		3 *Premi	um and Mari		IISHES e Finish have additional c	harges	
				Standard Colors	Standard	Marine	Standard Colors	Standard	Marine
SEL	ECT POLE PART NUMBE	R FROM SPECS ON	PAGES 2 THRU 6.	Aspen Green	Grade 10	Grade*	Architectural Bronze	Grade 51	Grade*
				Cantaloupe	11	11M	Patina Verde	52	52M
				Lilac	12	12M	Copper Clay	53	53M
2	ACC	CESSORIES		Putty	12	13M	Silver	56	56M
GFI15 GFI20	(15 amp GFCI receptacle of (20 amp GFCI receptacle of	∕ NR∖	9	Raw Unfinished	40	NA	Black Verde	61	61M
GFI-WPU	(20 amp GFCI receptacle v	i U	0	Black	41	41M	Painted Chrome	70	70M
	proof in-use cover)	"		Forest Green	42	42M	Painted Copper	71	71M
BAA BAB	(Cast Banner Arm A for 24) (Cast Banner Arm B for 30)		400-00-00-00-00-00-00-00-00-00-00-00-00-	Bright Red	43	43M	Textured Black	72	72M
BAC	(Cast Banner Arm C for 30			White	44	44M	Matte Black	73	73M
LR1	(Cast Ladder Rest 1)	, 1		Bright Blue	45	45M	Textured Architectural	76	76M
LR3	(Cast Ladder Rest 3)	C				-5101	Bronze	10	
LR4	(Cast Ladder Rest 4)	ə(i	×1001	Sunny Yellow	46	46M	Textured White	77	77M
LR5	(Cast Ladder Rest 5)			Aqua Green	47	47M	Textured Silver	78	78M
SIGN A	(Cast Sign A; 30" x 9", 8 lette Banner Arm to hang)	ers/numbers on one lin	ie; requires	Galvanized	49	NA	PREMIUM FINISH	Preminum Grade*	Marine Grade*
	0,	C	YOUR SIGN	Navy	50	50M	Carbon Graphite	96	96M
SIGN B	(Cast Sign B; 31" x 7", 12 k Banner Arm to hang)	etters/numbers on one	e line; requires	Consul	t Factory for	addition	al paint charges and avail	ability.	
SIGN C	(Cast Sign C; 27" x 11", two requires Banner Arm to ha								
SIGN D	(Cast Sign D; 11" x 6 1/2", 4		S						
SIGN E	(Cast Sign E; comes with p on one line)	oole clamp, 24 1/2" x 6	6", 9 letters/numbers						
FPH1	(Flag Pole Holder)	<u> </u>							
ТР	(Tamper Proof Screws)								

© 2021 ANP Lighting. All rights reserved. These specifications are intended for general purposes only. ANP reserves the right to change material or design, without prior notice, in a continuing effort to upgrade its products.

06222021



Mounting slot for Ø3/4" anchor bolt. 4 required 9 7/8" base plate

Access hole

MOUNTING DETAIL Various heights and fixture

configurations may require a different bolt circle. Consult factory for specific bolt circle required.

Material

Aluminum pole bases and base plates shall be cast from 356 aluminum alloy. Shafts shall be extruded 6061-T6 aluminum. Available in 4" and 5" diameter. Wall thickness 0.125".

Mounting

Four anchor bolts provided are ½"x18" or ¾"x18" depending on the pole height, fixture weight and mounting weight. Anchor bolts, nuts and washers are hot dipped galvanized steel. Spun aluminum bolt cover provided.

Access

All poles are provided with a hand access opening and cover. Hand hole cover is secured by two stainless steel machine screws. (Tamper-proof screws provided upon request).

Grounding

All poles are provided with an aluminum grounding lug integrated to inner wall of shaft, 180 degrees to hand hole. Grounding lug is drilled and tapped to accommodate ¼-20 stainless steel machine screw.

Pole Height

Maximum pole height is 20-feet.

Accessories

Banner arms, ladder rests, signage, flag pole holder and GFI receptacles are optional.

Finish

A polyester powder coat high quality finish is electro-statically applied and baked at 430° for exceptional durability and color retention. Products undergo an intensive five-step cleansing and pretreatment process for maximum paint adhesion.

Marine grade finish provides superior salt, humidity, and UV protection. This coating withstands up to 3000 hours of continuous salt spray, comes with a 5-year warranty and is available in either a textured or gloss surface.

Specifications CCS0702

Fixture Type: _

Customer:

Project: _

_____ Quantity: _

SMOOTH BOLT DOWN POLE OPTIONS

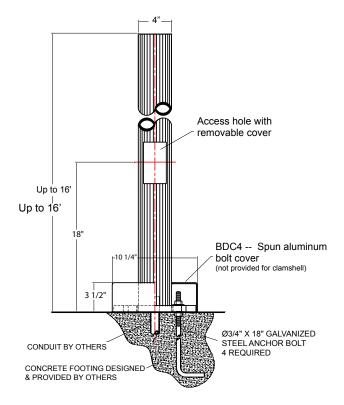
Item Number	OD	Height	Wall	80 MPH	100 MPH
BD4S3	4	3	0.125	27.60	14.10
BD4S4	4	4	0.125	23.80	13.00
BD4S5	4	5	0.125	20.70	11.40
BD4S6	4	6	0.125	17.80	9.70
BD4S7	4	7	0.125	15.60	8.50
BD4S8	4	8	0.125	13.40	7.30
BD4S9	4	9	0.125	11.70	6.40
BD4S10	4	10	0.125	10.10	5.60
BD4S11	4	11	0.125	8.80	4.80
BD4S12	4	12	0.125	7.60	3.80
BD4S13	4	13	0.125	6.40	3.30
BD4S14	4	14	0.125	5.70	2.70
BD4S5	4	5	0.188	36.60	19.30
BD4S6	4	6	0.188	31.70	16.80
BD4S7	4	7	0.188	27.60	14.80
BD4S8	4	8	0.188	24.3	13.4
BD4S9	4	9	0.188	21.1	11.9
BD4S10	4	10	0.188	18.0	9.8
BD4S11	4	11	0.188	15.60	8.30
BD4S12	4	12	0.188	13.50	7.40
BD4S13	4	13	0.188	11.40	6.20
BD4S14	4	14	0.188	10.10	5.00
BD4S15	4	15	0.188	8.50	4.70
BD4S16	4	16	0.188	7.60	4.00
BD5S6	5	6	0.125	30.10	18.30
BD5S7	5	7	0.125	26.50	16.20
BD5S8	5	8	0.125	23.00	13.90
BD5S9	5	9	0.125	20.10	12.20
BD5S10	5	10	0.125	17.20	10.40
BD5S11	5	11	0.125	15.00	9.10
BD5S12	5	12	0.125	12.90	7.80
BD5S13	5	13	0.125	11.30	6.70
BD5S14	5	14	0.125	9.70	5.90
BD5S15	5	15	0.125	8.50	5.10
BD5S16	5	16	0.125	7.30	4.40
BD5S17	5	17	0.125	6.40	3.70
BD5S18	5	18	0.125	5.50	3.30
BD5S19	5	19	0.125	4.80	2.90
BD5S20	5	20	0.125	4.10	2.50
BD5S7	5	7	0.188	35.30	21.60
BD5S8	5	8	0.188	30.60	18.50
BD5S9	5	9	0.188	26.80	16.00
BD5S10	5	10	0.188	22.90	13.90
BD5S11	5	11	0.188	19.70	12.20
BD5S12	5	12	0.188	16.80	10.40
BD5S13	5	13	0.188	14.80	8.90
BD5S14	5	14	0.188	12.90	7.60
BD5S15	5	15	0.188	11.30	6.80
BD5S16	5	16	0.188	9.70	5.80
BD5S17	5	17	0.188	8.50	4.90
BD5S18	5	18	0.188	7.40	4.40
BD5S19	5	19	0.188	6.40	3.80
BD5S20	5	20	0.188	5.50	3.30

Specifications CCS0702



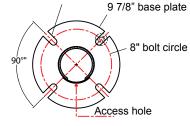
Customer:

Fixture Type: _____ Quantity: _____



FLUTED BOLT DOWN POLE OPTIONS					
Item Number	OD	Height	Wall		
BD4F8188	4.00"	8'	.188		
BD4F9188	4.00"	9'	.188		
BD4F10188	4.00"	10'	.188		
BD4F11188	4.00"	11'	.188		
BD4F12188	4.00"	12'	.188		
BD4F13188	4.00"	13'	.188		
BD4F14188	4.00"	14'	.188		
BD5F10188	5.00"	10'	.188		
BD5F11188	5.00"	11'	.188		
BD5F12188	5.00"	12'	.188		
BD5F13188	5.00"	13'	.188		
BD5F14188	5.00"	14'	.188		
BD5F15188	5.00"	15'	.188		
BD5F16188	5.00"	16'	.188		

Mounting slot for Ø3/4" anchor bolt. 4 required



MOUNTING DETAIL

Various heights and fixture configurations may require a different bolt circle. Consult factory for specific bolt circle required.

Material

Aluminum pole bases and base plates shall be cast from 356 aluminum alloy. Shafts shall be extruded 6061-T6 aluminum. Available in 4" and 5" diameter. Wall thickness 0.125".

Mounting

Four anchor bolts provided are $\frac{1}{2}x18$ or $\frac{3}{4}x18$ depending on the pole height, fixture weight and mounting weight. Anchor bolts, nuts and washers are hot dipped galvanized steel. Spun aluminum bolt cover provided.

Access

All poles are provided with a hand access opening and cover. Hand hole cover is secured by two stainless steel machine screws. (Tamper-proof screws provided upon request) 1-1/2"Ø wireway hole provided on same side as access hole

Grounding

All poles are provided with an aluminum grounding lug integrated to inner wall of shaft, 180 degrees to hand hole. Grounding lug is drilled and tapped to accommodate 1/-20 stainless steel machine screw.

Pole Height

Maximum pole height is 16-feet.

Accessories

Banner arms, ladder rests, signage, flag pole holder and GFI receptacles are optional.

Finish

A polyester powder coat high quality finish is electro-statically applied and baked at 430° for exceptional durability and color retention. Products undergo an intensive five-step cleansing and pretreatment process for maximum paint adhesion.

Marine grade finish provides superior salt, humidity, and UV protection. This coating withstands up to 3000 hours of continuous salt spray, comes with a 5-year warranty and is available in either a textured or gloss surface.

Height up to 20' Access hole with removable cover 13" Ground line 1-1/2"Ø wireway hole Same side as access hole 4 provided by others 1/2"Ø aluminum "Dead Man"

Material

Aluminum pole shall be extruded 6061-T6 aluminum. Available in 4" and 5" diameter. Wall thickness 0.125".

Mounting

Concrete footing designed and provided by others. A 1/2"Ø aluminum "Dead Man" is provided.

Access

All poles are provided with a hand access opening and cover. Hand hole cover is secured by two stainless steel machine screws. (Tamper-proof screws provided upon request). 1-1/2"Ø wireway hole provided on same side as access hole.

Grounding

All poles are provided with an aluminum grounding lug integrated to inner wall of shaft, 180 degrees to hand hole. Grounding lug is drilled and tapped to accommodate ¼-20 stainless steel machine screw.

Pole Height

Maximum pole height is 20-feet.

Accessories

Banner arms, ladder rests, signage, flag pole holder and GFI receptacles are optional.

Finish

A polyester powder coat high quality finish is electro-statically applied and baked at 430° for exceptional durability and color retention. Products undergo an intensive five-step cleansing and pretreatment process for maximum paint adhesion.

Marine grade finish provides superior salt, humidity, and UV protection. This coating withstands up to 3000 hours of continuous salt spray, comes with a 5-year warranty and is available in either a textured or gloss surface.

Project:		

Fixture Type:

Customer:

Quantity: _

Specifications CCS07

SMOOTH DIRECT BURIAL POLE OPTIONS					
Item Number	OD	Height	Wall		
DB4S3	4	3	0.125		
DB4S4	4	4	0.125		
DB4S5	4	5	0.125		
DB4S6	4	6	0.125		
DB4S7	4	7	0.125		
DB4S8	4	8	0.125		
DB4S9	4	9	0.125		
DB4S10	4	10	0.125		
DB4S11	4	11	0.125		
DB4S12	4	12	0.125		
DB4S13	4	13	0.125		
DB4S14	4	14	0.125		
DB4S5	4	5	0.188		
DB4S6	4	6	0.188		
DB430 DB4S7	4 4	7	0.188		
DB4S8	4	8	0.188		
DB438 DB4S9	4	9	0.188		
DB439 DB4S10	4	10	0.188		
DB4S10	4	10	0.188		
-	4 4	12			
DB4S12	4 4	12	0.188		
DB4S13			0.188		
DB4S14	4	14	0.188		
DB4S15	4	15	0.188		
DB4S16	4	16	0.188		
DB5S6	5	6	0.125		
DB5S7	5	7	0.125		
DB5S8	5	8	0.125		
DB5S9	5	9	0.125		
DB5S10	5	10	0.125		
DB5S11	5	11	0.125		
DB5S12	5	12	0.125		
DB5S13	5	13	0.125		
DB5S14	5	14	0.125		
DB5S15	5	15	0.125		
DB5S16	5	16	0.125		
DB5S17	5	17	0.125		
DB5S18	5	18	0.125		
DB5S19	5	19	0.125		
DB5S20	5	20	0.125		
DB5S7	5	7	0.188		
DB5S8	5	8	0.188		
DB5S9	5	9	0.188		
DB5S10	5	10	0.188		
DB5S11	5	11	0.188		
DB5S12	5	12	0.188		
DB5S13	5	13	0.188		
DB5S14	5	14	0.188		
DB5S15	5	15	0.188		
DB5S16	5	16	0.188		
DB5S17	5	17	0.188		
DB5S18	5	18	0.188		
DB5S19	5	19	0.188		
DB5S20	5	20	0.188		

Height Access hole with up to 16' removable cover 18" Ground line 18' 1-1/2"Ø wireway hole Same side as access hole 36' Concrete footing designed & provided by others 1/2"Ø aluminum "Dead Man" 6'

Project: _____ Fixture Type: ____

Customer:

_____ Quantity: _

FLUTED DIRECT BURIAL POLE OPTIONS					
Item Number	OD	Height	Wall		
DB4F8188	4.00"	8'	.188		
DB4F9188	4.00"	9'	.188		
DB4F10188	4.00"	10'	.188		
DB4F11188	4.00"	11'	.188		
DB4F12188	4.00"	12'	.188		
DB4F13188	4.00"	13'	.188		
DB4F14188	4.00"	14'	.188		
DB5F10188	5.00"	10'	.188		
DB5F11188	5.00"	11'	.188		
DB5F12188	5.00"	12'	.188		
DB5F13188	5.00"	13'	.188		
DB5F14188	5.00"	14'	.188		
DB5F15188	5.00"	15'	.188		
DB5F16188	5.00"	16'	.188		

Material

Aluminum pole shall be extruded 6061-T6 aluminum. Available in 4" and 5" diameter. Wall thickness 0.125".

Mounting

Concrete footing designed and provided by others. A 1/2 "Ø aluminum "Dead Man" is provided.

Access

All poles are provided with a hand access opening and cover. Hand hole cover is secured by two stainless steel machine screws. (Tamper-proof screws provided upon request) 1-1/2"Ø wireway hole provided on same side as access hole

Grounding

All poles are provided with an aluminum grounding lug integrated to inner wall of shaft, 180 degrees to hand hole. Grounding lug is drilled and tapped to accommodate ¼-20 stainless steel machine screw.

Pole Height

Maximum pole height is 16-feet.

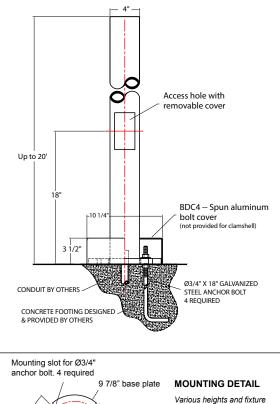
Accessories

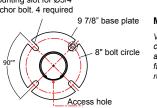
Banner arms, ladder rests, signage, flag pole holder and GFI receptacles are optional.

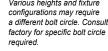
Finish

A polyester powder coat high quality finish is electro-statically applied and baked at 430° for exceptional durability and color retention. Products undergo an intensive five-step cleansing and pretreatment process for maximum paint adhesion.

Marine grade finish provides superior salt, humidity, and UV protection. This coating withstands up to 3000 hours of continuous salt spray, comes with a 5-year warranty and is available in either a textured or gloss surface.







Material

One-piece non-tapered round shaft of low carbon steel (ASTM-A500 Grade B, 42,000 PSI min. yield) with one flush-welded vertical seam. Shaft is welded to a flat steel anchor base (ASTM-36, 36,000 PSI min. yield). Wall thickness is 11 guage or 7 guage.

Mounting

Four anchor bolts provided are $\frac{1}{2}$ "x18" or $\frac{3}{4}$ "x18" depending on the pole height, fixture weight and mounting weight. Anchor bolts, nuts and washers are hot dipped galvanized steel. Spun aluminum bolt cover provided.

Access

All poles are provided with a hand access opening and cover. Hand hole cover is secured by two stainless steel machine screws. (Tamper-proof screws provided upon request).

Grounding

All poles are provided with an aluminum grounding lug integrated to inner wall of shaft, 180 degrees to hand hole. Grounding lug is drilled and tapped to accommodate ¼-20 stainless steel machine screw.

Pole Height

Maximum pole height is 24-feet.

Accessories

Banner arms, ladder rests, signage, flag pole holder and GFI receptacles are optional.

Finish

A polyester powder coat high quality finish is electro-statically applied and baked at 430° for exceptional durability and color retention. Products undergo an intensive five-step cleansing and pretreatment process for maximum paint adhesion. Marine grade finish provides superior salt, humidity, and UV protection. This coating withstands up to 3000 hours of continuous salt spray, comes with a 5-year warranty and is available in either a textured or gloss surface.

Specifications CCS0702

Fixture Type: ____

Customer:

Project: ____

_____ Quantity: _

SMOOTH STEEL BOLT DOWN POLE OPTIONS						
Item Number	OD	Height	Wall			
BD4STLS8-11	4.00"	8'	11g			
BD4STLS10-11	4.00"	10'	11g			
BD4STLS12-11	4.00"	12'	11g			
BD4STLS14-11	4.00"	14'	11g			
BD4STLS16-11	4.00"	16'	11g			
BD4STLS18-11	4.00"	18'	11g			
BD4STLS20-11	4.00"	20'	11g			
BD4STLS8-7	4.00"	8'	7g			
BD4STLS10-7	4.00"	10'	7g			
BD4STLS12-7	4.00"	12'	7g			
BD4STLS14-7	4.00"	14'	7g			
BD4STLS16-7	4.00"	16'	7g			
BD4STLS18-7	4.00"	18'	7g			
BD4STLS20-7	4.00"	20'	7g			
BD4STLS22-7	4.00"	22'	7g			
BD4STLS24-7	4.00"	24'	7g			