Specifications MA10-WM906-WH10

12	2 3/8"
----	--------

Project: . Quantity: Fixture Type: _ Customer:









Specifications

Material:

Shade is 0.80" spun aluminum. Cap and Lens ring are 356 cast aluminum. All fasteners are stainless steel. Inside of shade is reflective white finish for all colors except galvanized paint finish. Screw hardware may not match paint.

Electrical:

Medium Base Socket and 120v.

Certifications:

Cord mounts are UL Listed for dry locations. Arm mount, stem mount and wall mount are UL Listed for wet locations.

Finish:

Finish: A polyester powder coat high quality finish is electro-statically applied and baked at 430° for exceptional durability and color retention. Products undergo an intensive five-step cleansing and pretreatment process for maximum paint adhesion.

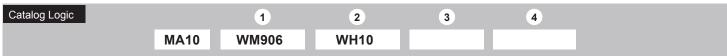
Marine grade finish provides superior salt, humidity and UV protection. This coating withstands up to 3000 hours of continuous salt spray, comes with a 5-year warranty and is available in either a textured or gloss


Modifications: Consult factory for custom or modified luminaires.

MA10 200w maximum Incandescent

Weight: 2.5 lbs







2	LENS			
NL (No Lens)				
CL10 (Clear Fla	t Acrylic Lens)			
WH10 (White Flat Acrylic Lens)				

FINISHES							
Standard Grade	Marine Grade		Standard Grade	Marine Grade			
40	NA	Raw Unfinished	53	100	Copper Clay		
41	101	Black	56	109	Silver		
42	102	Forest Green	61	106	Black Verde		
43	114	Bright Red	70	118	Painted Chrome		
44	107	White	71	105	Painted Copper		
45	112	Bright Blue	72	108	Textured Black		
46	123	Sunny Yellow	73	125	Matte Black		
47	120	Aqua Green	76	121	Textured Architectural Bronze		
49	NA	Galvanized	77	127	Textured White		
50	111	Navy	78	124	Textured Silver		
51	103	Architectural Bronze	10	130	Aspen Green		
52	104	Patina Verde	11	131	Cantaloupe		
12	133	Lilac	13	132	Putty		
Premium Grade	Marine Grade		Premium Grade	Marine Grade			
81	129	Extreme Chrome	64	116	Candy Apple Red		
80	117	Textured Desert Stone	65	122	Cobalt Blue		
67	119	Butterscotch	82	128	Graystone		
66	115	Caramel	69	113	Gunmetal Gray		
68	126	Black Silver	83	134	Oil Rubbed Bronze		
Consult factory for additional paint charges and availability							

FINISHES

TRIM FINISHES

NOTE: Trim includes bottom trim, cap, canopy hardware and mounting.

See Shade Finish Color Chart to choose Trim Finish.



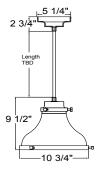
Project: _____Quantity: _____Customer: _____

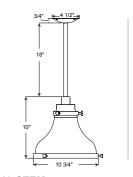






PENDANT MOUNTS

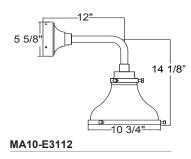


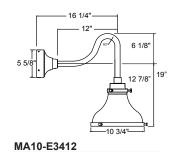


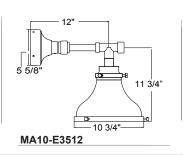
MA10-BLC

MA10-STEM

ARM MOUNTS







WALL MOUNTS

