Specifications MA14-E3416-WH14

16" 6 1/8 22 1/8" 16" 14 1/2"

Project: Quantity: Fixture Type: . Customer:







Specifications

Material:

Material:
Shade is 0.80" spun aluminum. Cap and
Lens ring are 356 cast aluminum. All
fasteners are stainless steel. Inside of
shade is reflective white finish for all colors except galvanized paint finish. Screw hardware may not match paint.

Electrical: Medium Base Socket and 120v.

Certifications:
Cord mounts are UL Listed for dry locations. Arm mount, stem mount and wall mount are UL Listed for wet locations.

Finish:

A polyester powder coat high quality finish is electro-statically applied and baked at 430° for exceptional durability and color retention. Products undergo an intensive five-step cleansing and pretreatment process for maximum paint adhesion.

Marine grade finish provides superior salt, humidity and UV protection. This coating withstands up to 3000 hours of continuous salt spray, comes with a 5-year warranty and is available in either a textured or gloss surface.

Modifications:

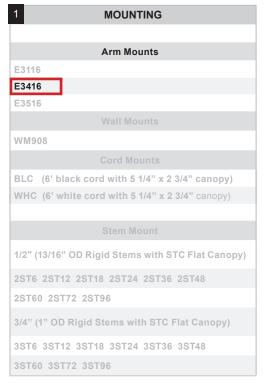
CINICHES

Consult factory for custom or modified luminaires.

MA14 200w maximum Incandescent Weight: 3.5 lbs



Catalog Logic 1 2 3 4 **MA14** E3416 **WH14**





FINISHES						
Standard Grade	Marine Grade	_	Standard Grade	Marine Grade		
40	NA	Raw Unfinished	53	100	Copper Clay	
41	101	Black	56	109	Silver	
42	102	Forest Green	61	106	Black Verde	
43	114	Bright Red	70	118	Painted Chrome	
44	107	White	71	105	Painted Copper	
45	112	Bright Blue	72	108	Textured Black	
46	123	Sunny Yellow	73	125	Matte Black	
47	120	Aqua Green	76	121	Textured Architectural Bronze	
49	NA	Galvanized	77	127	Textured White	
50	111	Navy	78	124	Textured Silver	
51	103	Architectural Bronze	10	130	Aspen Green	
52	104	Patina Verde	11	131	Cantaloupe	
12	133	Lilac	13	132	Putty	
Premium Grade	Marine Grade		Premium Grade	Marine Grade		
81	129	Extreme Chrome	64	116	Candy Apple Red	
80	117	Textured Desert Stone	65	122	Cobalt Blue	
67	119	Butterscotch	82	128	Graystone	
66	115	Caramel	69	113	Gunmetal Gray	
68	126	Black Silver	83	134	Oil Rubbed Bronze	
Consult factory for additional paint charges and availability						

TRIM FINISHES

NOTE: Trim includes bottom trim, cap, canopy hardware and mounting.

See Shade Finish Color Chart to choose Trim Finish.



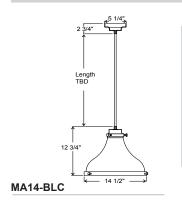
Project:			
Fixture Type:	Quantity:		
Customer:			

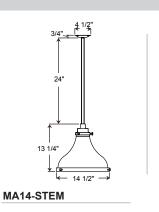




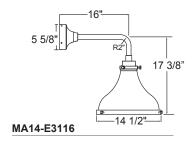


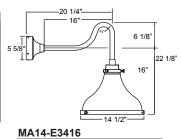
PENDANT MOUNTS

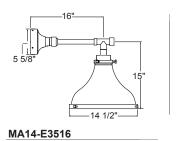




ARM MOUNTS







WALL MOUNTS

