Specifications ORB216-FR-WHC

200w max Incandescent

GLASS

ORB216

11 7/8" П П 16'

Weight: 3.0 lbs

2

Project: _ Quantity: Fixture Type: _ Customer: _







Material:

RLM shades are constructed of heavy duty spun aluminum. Wall back plate and ballast housing are cast aluminum. All fasteners are stainless steel. Inside of shade is reflective white finish for all colors except galvanized paint finish. Screw hardware may not match

Glass:

Choice of clear, frosted or prismatic glass.

Electrical:

Medium Base Socket, 200w Maximum.

Specifications

Certifications: Cord mounts are UL Listed for dry locations. Arm mount, stem mount and wall mount are UL Listed for wet locations.

Finish:

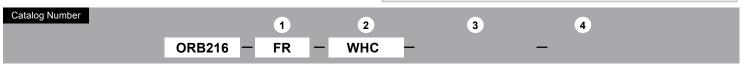
A polyester powder coat high quality finish is electro-statically applied and baked at 430° for exceptional durability and color retention. Products undergo an intensive five-step cleansing and pretreatment process for maximum paint adhesion.

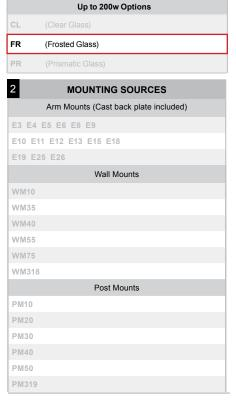
Marine grade finish provides superior salt, humidity and UV protection. This coating withstands up to 3000 hours of continuous salt spray, comes with a 5-year warranty and is available in either a textured or gloss

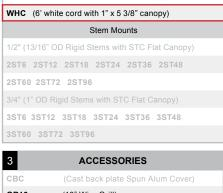
Modifications:

Consult factory for custom or modified luminaires.









Cord Mounts

ACCESSORIES CBC (Cast back plate Spun Alum Cover) GR16 (16" Wire Grill) PC (Button Photo Cell) Remote Only SC (Scroll for Arms) SLC (Sloped Ceiling Mount, 20° Max) SQ (Square Back Plate) SWL (Swivel) TBK (Turnbuckle Kit)	00.00	
GR16 (16" Wire Grill) PC (Button Photo Cell) Remote Only SC (Scroll for Arms) SLC (Sloped Ceiling Mount, 20° Max) SQ (Square Back Plate) SWL (Swivel)	3	ACCESSORIES
PC (Button Photo Cell) Remote Only SC (Scroll for Arms) SLC (Sloped Ceiling Mount, 20° Max) SQ (Square Back Plate) SWL (Swivel)	СВС	(Cast back plate Spun Alum Cover)
SC (Scroll for Arms) SLC (Sloped Ceiling Mount, 20° Max) SQ (Square Back Plate) SWL (Swivel)	GR16	(16" Wire Grill)
SLC (Sloped Ceiling Mount, 20° Max) SQ (Square Back Plate) SWL (Swivel)	PC	(Button Photo Cell) Remote Only
SQ (Square Back Plate) SWL (Swivel)	SC	(Scroll for Arms)
SWL (Swivel)	SLC	(Sloped Ceiling Mount, 20° Max)
(=====	SQ	(Square Back Plate)
TBK (Turnbuckle Kit)	SWL	(Swivel)
	твк	(Turnbuckle Kit)

4	FINISHES					
	ndard rade	Marine Grade		Standard Grade	Marine Grade)
	40	NA	Raw Unfinished	53	100	Copper Clay
	41	101	Black	56	109	Silver
	42	102	Forest Green	61	106	Black Verde
	43	114	Bright Red	70	118	Painted Chrome
	44	107	White	71	105	Painted Copper
	45	112	Bright Blue	72	108	Textured Black
	46	123	Sunny Yellow	73	125	Matte Black
	47	120	Aqua Green	76	121	Textured Architectural Bronze
	49	NA	Galvanized	77	127	Textured White
	50	111	Navy	78	124	Textured Silver
	51	103	Architectural Bronze	10	130	Aspen Green
	52	104	Patina Verde	11	131	Cantaloupe
	12	133	Lilac	13	132	Putty
	mium rade	Marine Grade		Premium Grade	Marine Grade	
	B1	129	Extreme Chrome	64	116	Candy Apple Red
1	В0	117	Textured Desert Stone	65	122	Cobalt Blue
(67	119	Butterscotch	82	128	Graystone
(66	115	Caramel	69	113	Gunmetal Gray
(68	126	Black Silver	83	134	Oil Rubbed Bronze
	Consult factory for additional paint charges and availability					

WARRANTY

See www.anplighting.com for complete fixture warranty.

Specifications ORB216-FR-WHC

Project: ___ Fixture Type: _____ Quantity: _

			Customer:
ARM MOUNTS Dimensi	ions are Projection x Height C	B included with all arms	
E3 32" x 11 7/8"	E4 26" x 14"	E5 37" x 16 1/2"	E6 26" x 9 1/4"
		—	-
E8 29 1/4" x 12 1/2"	E9 28" x 40 5/8"	E10 52 1/4" x 18"	E11 35 1/4" x 17 1/4"
E12 37 3/8" x 2"	E13 34" x 34 3/8"	E15 13 3/8" x 10 1/2"	E18 27 3/4" x 21 3/8"
E19 22 3/4" x 95 1/8"	E25 23" x 5 1/4"	E26 8 1/8" x 6"	
WALL MOUNTS Dimens	sions are Projection x Height	POST MOUNTS Dimens	ions are Projection x Height
WM10 15 3/4" x 13 3/4"	WM35 20 1/2" x 25"	PM10 14 1/2" x 25"	PM20 30 1/8" x 25"
WM40 13 7/8" x 14 3/4"	WM55 20 5/8" x 14 1/4"	PM30 21 5/8" x 28 7/8"	PM40 43 3/8" x 28 7/8"
WM75 25" x 26 1/2"	WM318 12" x 12 3/4"	PM50 27" x 38"	PM319 16 5/8" x 27 1/2"
ACCESSORIES		12. ~ ~ ~ ~ ~ ~ ~ ~ ~ ~ ~ ~ ~ ~ ~ ~ ~ ~ ~	
СВС	GR16	PC	SC
SLC	SQ	SWL	твк

