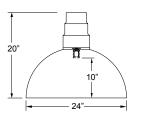
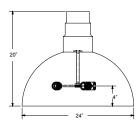
# Specifications OSND24





**Medium Base** OSND24

200w Max





3-Light Cluster

Weight: 9.0 lbs

Fixture Type: \_ \_\_ Quantity:

## Customer: **Specifications**

Material: RLM shades are constructed of heavy duty spun aluminum. Wall back plate and ballast housing are cast aluminum. All fasteners are stainless steel. Inside of shade is reflective white finish for all colors except galvanized paint finish. Screw hardware may not match

### Glass:

Choice of clear, frosted or prismatic glass is optional. (Not available with 3-light)

Flat, 92% transmission white acrylic lens, 0.059" thick is optional. (Not available with 3-light)

**Electrical:**Medium Base Socket, 200w Maximum or GU24 Socket.

Approximately 12" of pull wire extends from fixure. Additional pull wire provided for post mount arms and wall mounts

Cord mounts are UL Listed for dry locations. Arm mount, stem mount and wall mount are UL Listed for wet locations.

Illuminating

A polyester powder coat high quality finish is electro-statically applied and baked at 430° for exceptional durability and color retention. Products undergo an intensive five-step cleansing and pretreatment process for maximum paint adhesion.

Marine grade finish provides superior salt, humidity and UV protection. This coating withstands up to 3000 hours of continuous salt spray, comes with a 5-year warranty and is available in either a textured or gloss surface.

### Modifications:

Consult factory for custom or modified designs.

### Catalog Logic OSND24 - MB - E6 - CBC - 100GLCL - 72 - 72 - 72 Finish Inside Shade 3-light Glass RLM Lamp Mounting Accessories Style Source

## **Medium Base** Catalog Number

1

2

3

4

5

6

Finish Cluster Finish

7

**FINISHES** 

OSND24

1	LAMP BASE
МВ	(Medium Base, 200w Max)
GU24	(GU24 Base)
3MBQS	(3-light medium base curved arm cluster, small)

## **MOUNTING SOURCES\***

Arm Mounts (Cast back plate included)

E3 E4 E6 E7 E8 E9 E10 E11 E12 E18

Wall Mount

WM55

Cable Mounts\*\* (Includes 1" x 5 3/8" canopy)

SSC-BLC (Stainless steel cable with 6' Black SJT Cord)

SSC-WHC (Stainless steel cable with 6' White SJT Cord)

SSC-XXXX (Stainless steel cable with 6' Color cord Replace XXXX with color cord designation below)

\*\*Cord/Cable Canopy finish will match fixture finish.

S.IT Cord

BLC (6' Black SJT Cord) WHC (6' White SJT Cord) Solid Fabric Colored Cords

BLSF (6' Black)	ORSF (6' Orange)
GYSF (6' Gray)	LGSF (6' Lime Green)
CHSF (6' Chocolate Brown)	KGSF (6' Kelly Green)
WHSF (6' White)	CBSF (6' Cobalt Blue)
CASF (6' Cardinal)	SBSF (6' Sky Blue)

## Patterned Fabric Colored Cords

i atternea i abi	io odioica odias
BWHPF (6' Black/White Houndstooth)	BIHPF (6' Brown/Ivory Houndstooth)
GYCPF (6' Gray/Citrus Yellow)	MOSPF (6' Magenta/Orange Stripe)
NMTPF (6' Navy Mini	

### Tweed) Glossy Fabric Colored Cords

GMGF (6' Gun Metal)	SSGF (6' Sterling Silver)
CPGF (6' Copper Penny)	BRGF (6' Bronze)
GOGF (6' Gold)	

## Stem Mounts (Includes STC Flat Canopy)

1/2" (13/16" OD) Rigid			3/4" (	1" OD) R	tigid Stems
2ST6	2ST12	2ST18	3ST6	3ST12	3ST18
2ST24	2ST36	2ST48	3ST24	3ST36	3ST48
2ST60	2ST72	2ST96	3ST60	3ST72	3ST96

# \*Arm mount, Wall mount or Stem finish will match fixture finish.

3	ACCESSORIES*	
СВС	(Cast back plate Spun Alum Cover)*	
SLC	(Sloped Ceiling Mount Canopy, 20° Max)*	
SQ	(Square Back Plate)*	
твк	(Turn Buckle Kit)*	
WH	(White Flat Acrylic Lens) (Not Available with 3-light)	
*Accessory finish will match fixture finish.		

4	GLASS & GUARD* (Not available with 3-light)
	Up to 100w Only
100GLCL	(Clear Glass)
100GLFR	(Frosted Glass)
100GLPR	(Prismatic Glass)
100GLCLGUP	(Clear Glass & Small Wire Guard)
100GLFRGUP	(Frosted Glass & Small Wire Guard)
100GLPRGUP	(Prismatic Glass & Small Wire Guard)
100GLCLGUP	C(Clear Glass & Cast Guard)
100GLFRGUP	(Frosted Glass & Cast Guard)
100GLPRGUP	C (Prismatic Glass & Cast Guard)
100GLGUP	(Small Wire Guard with No Glass)
100GLGUPC	(Cast Guard with No Glass)
*Cast and Wir	e Guard Finish will match fixture finish.

*Marine Grade Finish has an additional charge					
Standard Colors	Standard Grade	Marine	Premium Colors	Premium Grade	Marine Grade
Aspen Green	10	10M	High Gloss Black	01	01M
Cantaloupe	11	11M	Arctic Silver	14	14M
Lilac	12	12M	Candy Apple Red	64	64M
Putty	13	13M	Cobalt Blue	65	65M
Raw Unfinished	40	NA	Caramel	66	66M
Black	41	41M	Butterscotch	67	67M
Forest Green	42	42M	Black Silver	68	68M
Bright Red	43	43M	Gunmetal Gray	69	69M
White	44	44M	Mayan Gold	79	NA
Bright Blue	45	45M	Textured Desert Stone	80	80M
Sunny Yellow	46	46M	Extreme Chrome	81	81M
Aqua Green	47	47M	Graystone	82	82M
Galvanized	49	NA	Oil Rubbed Bronze	83	83M
Navy	50	50M	Carbon Graphite	96	96M
Architectural Bronze	51	51M			
Patina Verde	52	52M			
Copper Clay	53	53M			
Silver	56	56M			
Black Verde	61	61M			
Painted Chrome	70	70M			
Painted Copper	71	71M			
Textured Black	72	72M			
Matte Black	73	73M			
Textured Architectural Bronze	76	76M			
Textured White	77	77M			

## WARRANTY

See www.ANPlighting.com for complete fixture warranty.


WALL MOUNTS | Dimensions are Projection x Height

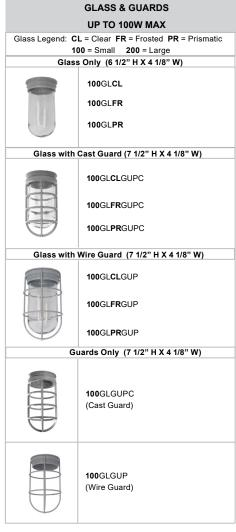
3MBQS

WM55 | 20 5/8" x 14 1/4"

SSC

Project:	
Fixture Type:	Quantity:
Customer:	







Project:	
Fixture Type:	Quantity:
Cuataman	•

All fabric Color Cords are three conductor, 1/4" diameter





